


The Jain World School, Mawar, Mati.

SUMMER HOLIDAY HOMEWORK ASSIGNMENT CLASS:- NURSERY

Sunshine on my mind, summertime in my soul."



Dear Parents! Greetings!

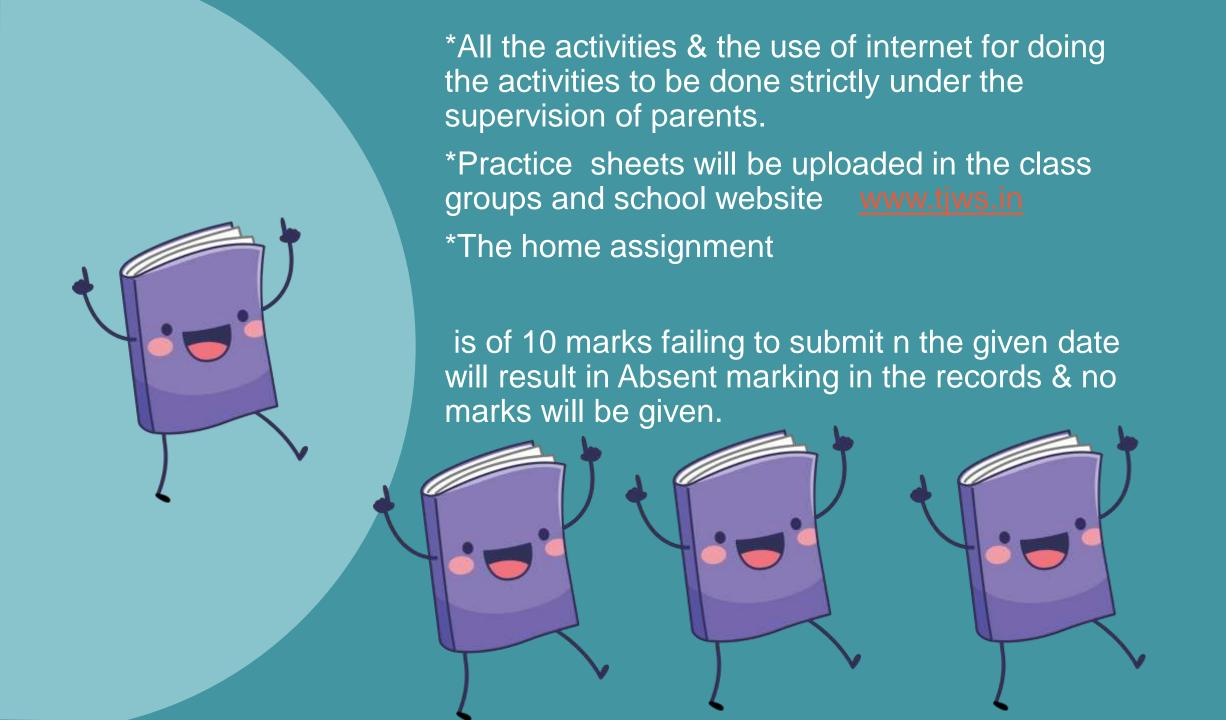
Summer vacation is probably the best time of the year for the little ones, It's time for loads of fun for them, we have planned out some simple & interesting activities for our students & they are in amalgamation of simple yet thoughtfully planned activities which promote critical skills amongst young learner. It's an art integrated protect based on scholastic & co-scholastic activities targeting competency based learning.

Please note:- the term 1 assessment from the holiday homework. Students are to complete the activities & submit to their class teacher/subject teachers by the

given dates:-

s.no	Subject	Date
1	English/ Maths	08.07.24
2	Hindi/Science	09.07.24
3	Sst/Evs	10.07.24
4	Computer/Physics	11.07.24
5	Chemistry / Biology	12.07.24
6	Jeevan Kaushal	13.07.24






Dear Parents,


IN ADDITION TO THE HOLIDAYS HOMEWORK ACTIVITIES, WE WOULD ALSO SUGGEST THE FOLLOWING ACTIVITIES FOR STUDENTS:- THE STUDENTS TO PRACTICE WRITING ONE PAGE OF ENGLISH & HINDI IN A SEPARATE NOTEBOOK ON AN ALTERNATE BASIS DUING THE HOLIDAYS & THE SAME HAS TO BE BROUGHT TO SCOOL ON REOPENING. THE STUDENTS TO BE GUIDED TO READ SIMPLE STORY BOOKS WITH SHORT SENTENCES & BOLD ILLUSTRATIONS. PARENTS CAN ALSO LOG INTO STORY WEAVER https://storyweaver.org.in/. THE APP HAS SHORT INTERESTING & AGE APPROPRIATE STORIES FOR ALL THE AGE GROUP & IN ALL LANGUAGES. THE STUDENTS TO ALSO FOLLOW A DAILY ROUTINE OF EXERCISES AT HOME TO KEEP THEMSELVES FIT & STRONG

YOUTUBE LINK FOR REFERENCE -: https://youtu.be/fb5-7+lix-1

ASSIGNMENT INFORMATION

Book name	work
English phonic reader	Learn the sounds of alphabet and identify the pictures A-L
Book of rhymes and stories	 Learn the rhymes – Morning song and good bye song Two little hands Brush your teeth Hop a little
आओ गायें बाल कविताएँ	मुस्कान, भैया जी, कोयल
Pre set English - 1	Do page no. 14,18,22,28,32,36,40,41
Picture book EVS	My self, My family, Body parts, healthy food and drink, our classroom learn the oral question and answers as set in the notebook and do the practice of written exercises
Hindi	Do the work as set in the notebook
Maths	Do the work as set in the notebook
Craft	Do page no 5,7,9,10,11
Art	Do page no 5,6,7






<u>Learning Time:</u> Learn to wish Good Morning, Good Afternoon and Good night.

<u>Play Indoor Games:</u> Ensure that children should not spend too much time on electronic gadgets as they harm the eyes and make us lethargic. So encourage your child to play some fun games which will develop their motor skills and cognitive development.

1.Paper tunnel balls

It only take a few minutes to tape paper like tunnels to the floor and then pass the ball from the tunnel as shown in the picture.



2. Feed the alphabet monsters


To make the monster we need paper bag and Stuck the eyes on the bag and make a zig-zag design for the teeth. Then using paper/cardboard to make circles with alphabets on them



to feed to your monster. Ask your child to feed the monster with the alphabets you call out for them.

3. Matching the toy puzzles

Ask your child to find the toys and objects of same colour and make a group Of them.



3. Matching the toy puzzles

Ask your child to find the toys and objects of same colour and make a group Of them.

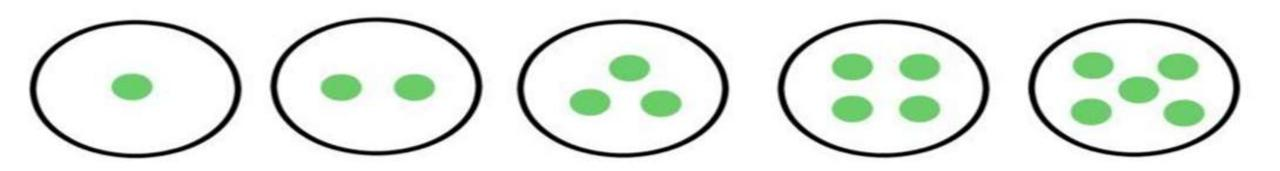


*Converse in English: To develop the conversation skills of children in English ensure to converse small sentences in English only. Read out story books with big illustrations and after finishing the story discuss it with your child.

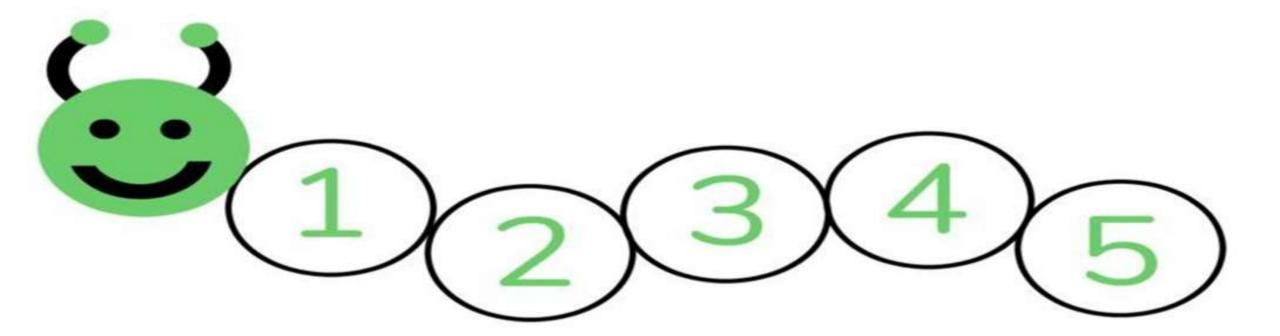
*Emphasize more on phonic sounds and encourage Word Building words and Picture Talk. Teachers are trying to encourage the children to use simple words, phrases and sentences like:

- How are you/I am fine, thank you.
- May I drink water?
- May I go to the toilet?
- Please switch on/off the light/fan.
- I am feeling hungry, please give me food/fruit.
- Please give me a pencil.
- Please give me an eraser etc.

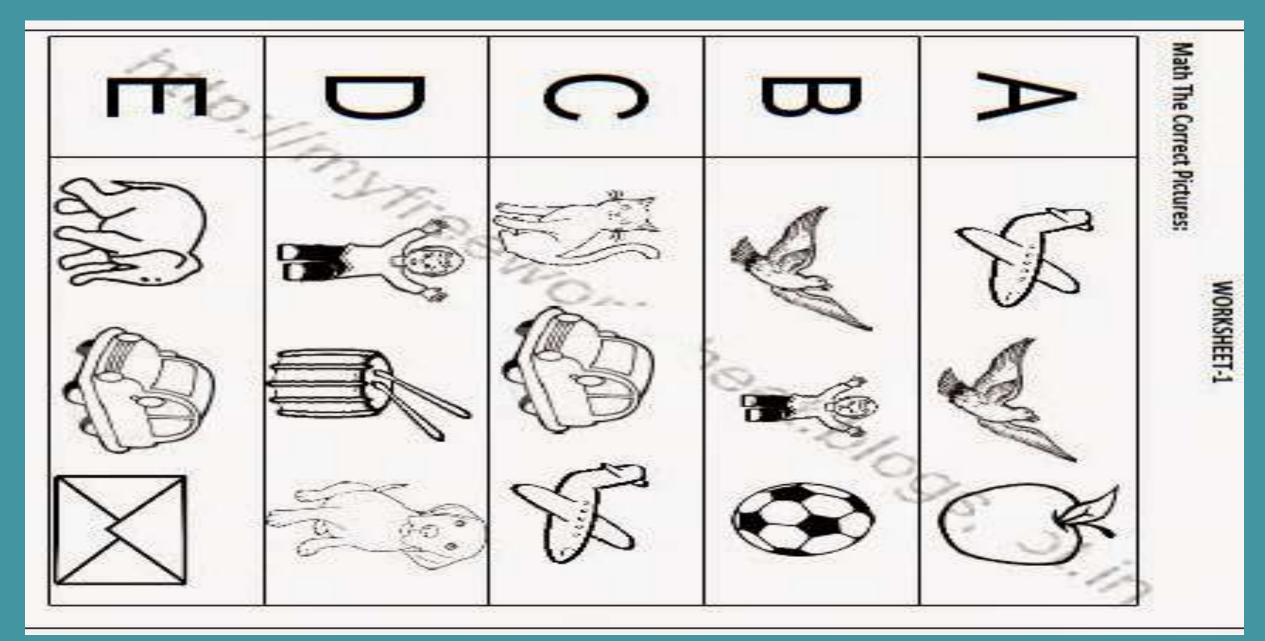
MATHS WORKSHEET




Cut out the circles above. Count the dots and glue them to the correct number on the caterpillar below.



ENGLISH WORKSHEETS



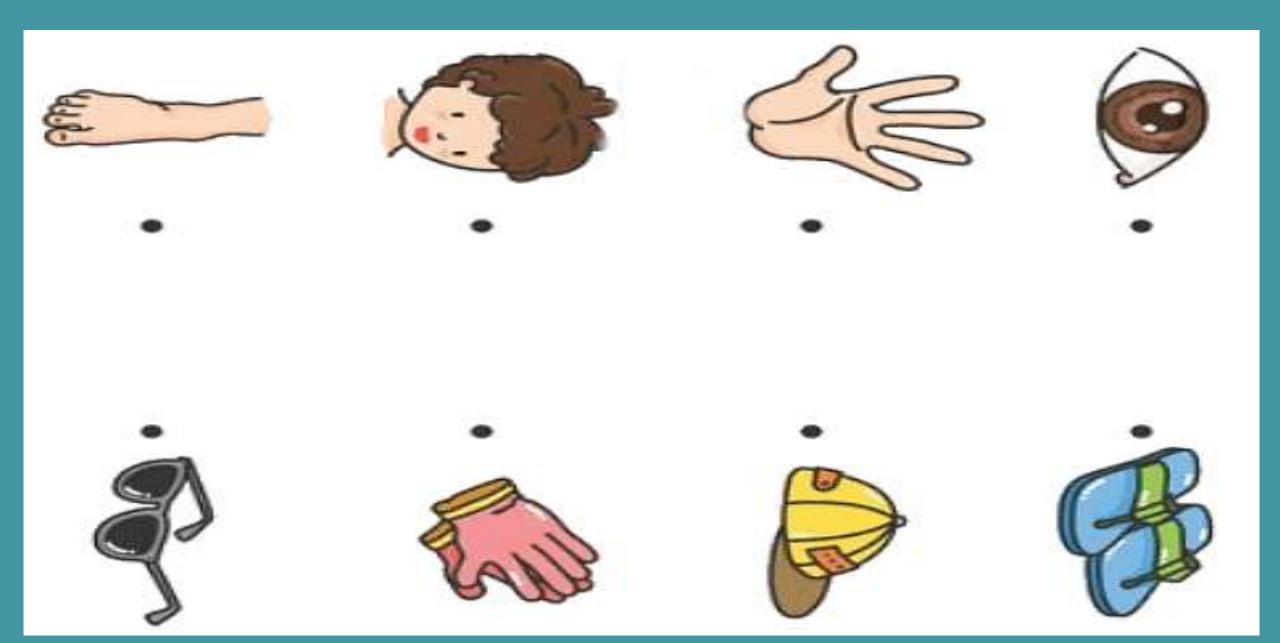


HEALTHY OR NOT HEALTHY

Cross out the unhealhty foods. Color the healthy foods.

have have have mouth fingers nose

Color and read pencil table ruler Classroom Objects school bag eraser desk pencil sharpener notebook door window scissors book



MAZE ACTIVITY Help the ant find their way to the ants that COULD dance!



